Office

Quick Start Guide

Microsoft Access 2013 looks different from previous versions, so we created this guide to help you minimize the learning curve.

Change the screen size or close a database

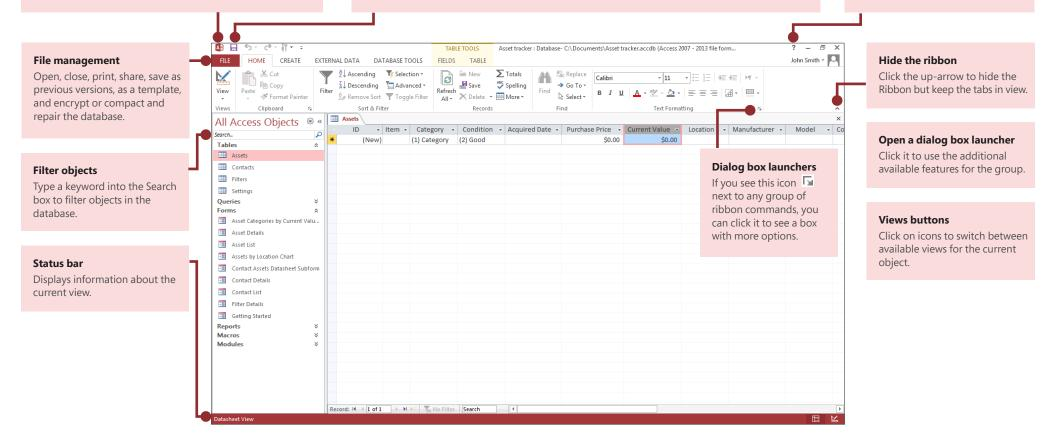
Click the Access icon to resize or move the screen or to close the database.

Use Controls from the Quick Access Toolbar

You can quickly add or change controls on a form or report by clicking the tools icon when the form or report is open in Design or Layout view.

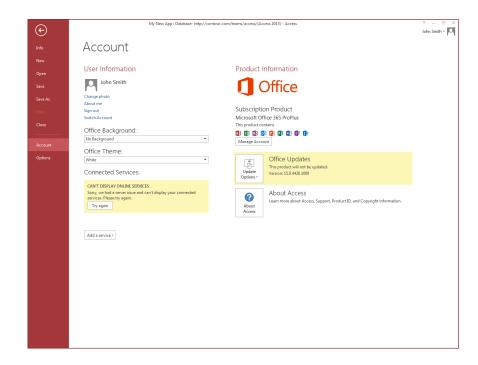
Get help

Click the question mark to find help content.



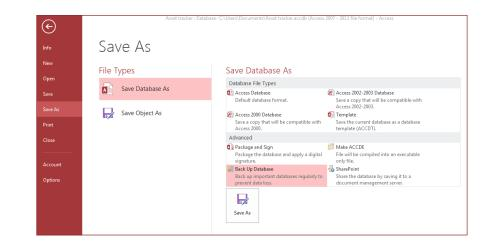
What can I find on the Account tab?

Click **File** > **Account** in Access 2013 to manage your user information, change the background or theme, view and add available web services, display information about your Office products, and manage your product subscriptions.



Where did the Back Up option go?

It's always a good idea to back up your important data. To do this in Access 2013, click **File** > **Save As.** Then, under **Save Database As** > **Advanced**, click **Back Up Database**.



Office

Things you might be looking for

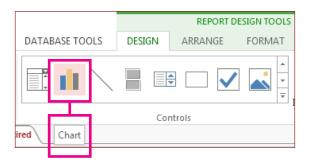
Use the list below to find some of the more common tools and commands in Access 2013.

| To | Click | And then look in the |
|---|--------------------|---|
| Open, close, create, save, print, publish, or manage your database | File | Backstage view (click the links in the left pane). |
| View objects, cut, copy or paste data, format text, add a totals row or find data | Home | Views, Clipboard, Sort & Filter, Records, and Text Formatting groups. |
| Add application parts, tables, queries, forms, reports, or macros | Create | Templates, Tables, Queries, Forms, Reports, and Macros & Code groups. |
| Bring in files or send data or link to external sources | External Data | Import & Link and Export groups. |
| Compact and repair a database, work with Visual Basic code, macros, relationships, and analyze or move data to SharePoint | Database Tools | Tools, Macro, Relationships, Analyze, and Move Data groups. |
| View and use the objects in the database | Navigation Pane | All Access Objects group. |
| Correct file problems or add a password to a database | File | Info, Compact & Repair, and Encrypt with Password groups. |
| Create an Access app | File | New, Custom web app, or web templates options. |

Office

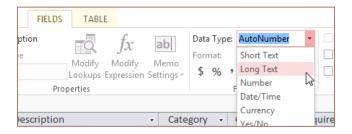
What happened to the Pivot Chart feature?

You can't create pivot charts or tables in Access 2013, but you can import them from Excel and other applications and then add them with the **Chart** control.



Long Text is the new Memo


If you are looking for the **Memo** data type for longer text fields, try the **Long Text** data type instead.



What is an Access app?

Access apps are like web databases that you can use to view and share your data in the cloud. With Access apps, you'll have secure, centralized data storage and management options.

With Access 2013, you can easily create and modify the design of an app. Get started with an app template or create your own custom web app.



Template names that begin with the word "Desktop" will create a client database. To create Access apps, use any template that's marked with a globe icon.

Office

How to work with people who don't yet have Access 2013

Here are some things to keep in mind when sharing or exchanging files with people who are using an older version of Access.

| In Access 2013 | What happens? | What should I do? |
|---|--|---|
| You open a database file that was created with Access 2007. | You can use Access 2013 to open and use files that were created in Access 2007. However, you will not be able to view or use features like Pivot Tables or conditional formatting. | Import just the tables and then reapply formats in Access 2013. |
| You save your database as an Access 2007 file. | You will be able to open and use the database. | Nothing. |
| You save your database as an Access 2010 file. | Access 2007 and 2010 use the same file format. If you published an Access 2010 web database and open it in Access 2013, you will only be able to view it; you will not be able to modify it. | If you published an Access 2010 database as a web database and want to later change it to an Access app, import the data into a custom web app. |

Office

What's on the Info tab?

From any open database, click **File** > **Info.**



Compact & Repair Database can prevent and fix database problems or compact files to save space.

Files saved in Access 2007 or in a newer format are already encrypted, but you can add an optional password to further secure your data by clicking **Encrypt with Password**.

Clicking **View and edit database properties** displays information about objects in the database, revision tracking, and database size. You can also change the database title, author, company, and hyperlink information from the **Summary** tab found here.

Can I convert my Access database into an Access app?

Though Access apps are also used for tracking data, you cannot convert a desktop database into an Access app or vice versa. However, you can use data from a desktop database in an Access app.

Click New > Custom web app > Create a table from an existing data source.

